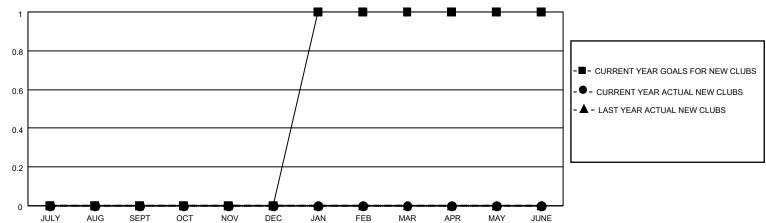
MONTHLY MEMBERSHIP PROGRESS REPORT

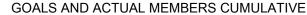
LOCATION NEBRASKA

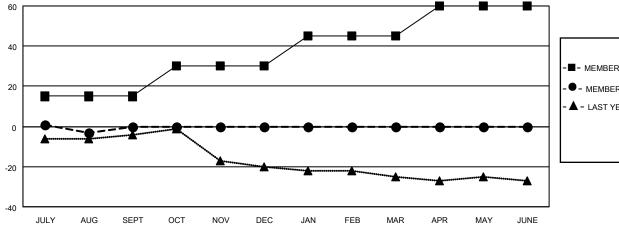
District 38 I

| Clubs | | | | Members | | | |
|-----------------------|---------------|-----------|---------------|-----------------------|-------------------------|-------------------------|--|
| RESULTS FOR 2022-2023 | | | | RESULTS FOR 2022-2023 | | | |
| QUARTER | NEW CLUB GOAL | NEW CLUBS | DROPPED CLUBS | QUARTER MEN | /BER GROWTH NET GOAL | MEMBER GROWTH ACTUAL | DROPPED MEMBERS ACTUAL (including transfers) |
| JULY/AUG/SEPT | 0 | 0 | 0 | JULY/AUG/SEPT | 15 | 7 | 10 |
| OCT/NOV/DEC | 0 | 0 | 0 | OCT/NOV/DEC | 15 | 0 | 0 |
| JAN/FEB/MAR | 1 | 0 | 0 | JAN/FEB/MAR | 15 | 0 | 0 |
| APR/MAY/JUNE | 0 | 0 | 0 | APR/MAY/JUNE | 15 | 0 | 0 |

GOALS AND ACTUAL NEW CLUBS CUMULATIVE







| MEMB | ER GROW | TH NET | GOAL |
|------------------------|---------|--------|-------------|
|------------------------|---------|--------|-------------|

- MEMBER GROWTH ACTUAL

▲ - LAST YEAR MEMBERSHIP ACTUAL

Results as of: 8/31/2022

| DROPPED CLUBS: 0 | |
|------------------|----|
| DROPPED MEMBERS | |
| DECEASED | 3 |
| CLUB CANCELLED | 0 |
| OTHER | 7 |
| TOTAL | 10 |
| | |

| 4 CLUBS OF 33 ADDED 1 OR MORE NEW MEMBERS | GENDER DISTRIBUTION | | |
|--|---|--|-----|
| WORE NEW WEWIDERS | MALE FEMALE NON BINARY PREFER NOT TO ANSWER | 549 (72.14%) 212 (27.86%) 0 (0.00%) R 0 (0.00%) | |
| CLICK HERE FOR CUMULATIVE MEMBERSHIP DATA | TOTAL FAMILY UNIT MEMBERS | | 186 |
| | FAMILY MEMBERS PAYING HAL | F DUES | 94 |